



Differential pressure manifolds with two main block valves and an equalizing valve for direct or remote mounting at pressures to 6000 psig (414 barg)





## GENERAL APPLICATION

The M4A is designed for mounting on differential pressure transmitters with 21%" (54 mm) center-to-center connections. The M4T is used in applications where direct coupling to orifice flanges is not wanted.

## **TECHNICAL DATA**

Materials: CS, SS, Monel, Hastelloy Seats: Metal or soft Connections

Instrument: Flanged

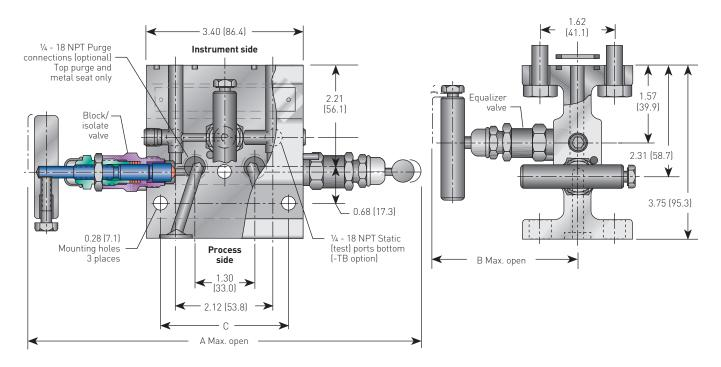
Process: Flanged or ½" NPT
Pressure (max.): 6000 psig (414 barg)
Temperature: -70° to 1000°F

(-57° to 538°C)

#### **FEATURES**

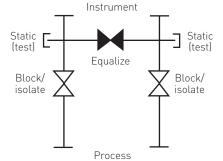
- Cost savings of 20-30% when unitizing the manifolding by eliminating several parts used in conventional methods of 'piping up'.
- Roddable soft seats simplify maintenance and ensure accuracy.
- Back seat stem design eliminates stem blowout or accidental removal while in operation.
- Fewer leak points reduce the chances of leakage.
- Soft seat design enables field replacement without valve removal.
- Rolled stem threads provide a stronger, more durable thread area, increasing valve life.
- Mirror stem finish in the packing area ensures smooth operation and extends packing life.
- Constant compression metal-to-metal bonnet-to-body seal below bonnet threads prevents corrosion, eliminates tensile breakage and creates a reliable seal point.
- Easily adjustable stem packing decreases downtime and provides long service life.
- PTFE-packed design's bonnet cap protects against atmospheric contamination; reduces thread galling by containment of stem lubricant and increases valve life.
- AGCO Mount option provides installation and service benefits.

#### M4A METAL SEAT (SOFT SEAT AVAILABLE) DIMENSIONS, INCHES [mm]



#### **DIMENSIONS, INCHES (mm)**

Valve <sup>[1]</sup>	Α	В	С
Soft seat - PTFE packed	8.60 (218)	3.20 (81)	1.06 (27)
Metal seat - PTFE packed	8.60 (218)	3.20 (81)	2.80 (71)
Metal seat - GRAFOIL® packed	9.90 (251)	3.85 (98)	2.80 (71)



#### NOTE

1. Approximate valve weight: 4.7 lb (2.1 kg).

Metal seat:

0.156-inch (4.0 mm) diameter orifice.

Valve C<sub>v</sub> 0.36 maximum.

Soft seat:

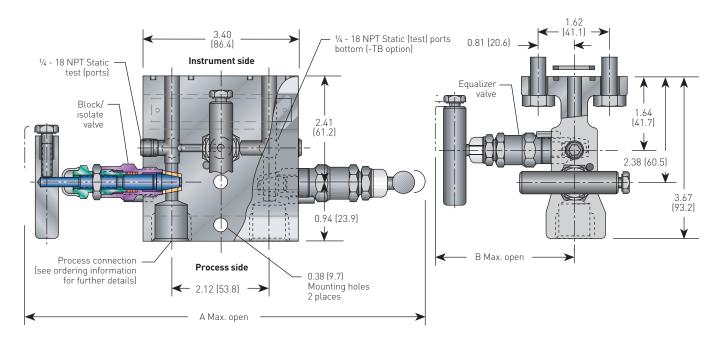
0.187-inch (4.8 mm) diameter orifice.

Valve  $C_v$  0.83 maximum.

#### MOUNTING

The M4A mounts either directly at the orifice flange union or to a 2" pipe stand using the AGCO Mount kit. For direct or remote mounting, it enables the transmitter's futbol flanges to connect the process signal lines to the manifold directly, with either ½" pipe or tubing connections.

M4T SOFT SEAT (METAL SEAT AVAILABLE) DIMENSIONS, INCHES [mm]



## **DIMENSIONS, INCHES (mm)**

Valve <sup>[1]</sup>	Α	В
Soft seat - PTFE packed	8.60 (218)	3.20 (81)
Metal seat - PTFE packed	8.60 (218)	3.20 (81)
Metal seat - GRAFOII ® packed	9.90 (251)	3.85 (98)

# Static (test) Static (test) Static (test) Equalize Block/ isolate Process

#### NOTE

1. Approximate valve weight: 4.5 lb (2.0 kg).

Metal seat:

0.187-inch (4.8 mm) diameter orifice.

Valve  $C_{\nu}$  0.36 maximum.

Soft seat:

0.187-inch (4.8 mm) diameter orifice.

Valve C<sub>v</sub> 0.83 maximum.

## MOUNTING

The M4T is designed for remote mounting on a 2" pipe stand and using the AGCO Mount kit. On the instrument side, the M4T bolts directly to the transmitter. On the process side, two  $\frac{1}{2}$ " NPT or AGCOTube connections are provided for piping or tubing into the flange taps.



#### STANDARD MATERIALS

Metal seat				
Valve	Body <sup>[1]</sup>	Bonnet	Stem	Ball
CS <sup>[2]</sup>	A576-10L18	A108 CS	A581-303	17-4 PH
CS <sup>[2]</sup>	A576-10L18	A105 CS	A581-303	17-4 PH
SS	A479-316	A479-316	A276-316	316 SS
SG <sup>[3]</sup>	A479-316	A479-316	Monel® 400	Monel® K500
SG3 <sup>[4]</sup>	Hastelloy® C276	Hastelloy® C276	Hastelloy® C276	Elgiloy®
Monel®	Monel® 400	Monel® R405	Monel® 400	Monel® K500
Hastelloy®	Hastelloy® C276	Hastelloy® C276	Hastelloy® C276	Elgiloy®

Soft Seat				
Valve	Body	Bonnet	Stem	Seat <sup>[4]</sup>
CS <sup>[2]</sup>	A576-10L18	A108 CS	A581-303	Delrin®
SS	A479-316	A479-316	A276-316	Delrin®
SG <sup>[3]</sup>	A479-316	A479-316	Monel® 400	Delrin®
SG3 <sup>[4]</sup>	Hastelloy® C276	Hastelloy® C276	Hastelloy® C276	Delrin®

#### NOTES

- Instrument mounting kit furnished with the M4 includes (4) A193-B7 bolts and (2) PTFE or Grafoil® flange gaskets to match bonnet packing.
- 2. CS parts are zinc cobalt to prevent corrosion.
- 3. SG (Sour Gas) meets the requirements of NACE MR0175/ISO 15156 (for Chloride conditions  $\leq$  50 mg/l [ppm]) and NACE MR0103.
- 4. SG3 (Sour Gas) meets the requirements of NACE MR0175/ISO 15156 (for Chloride conditions > 50 mg/l
- 5. 316 SS bolts lower pressure ratings to a maximum of 4500 psi [310 barg]. Consult factory for full rating with 316 SS bolts.

#### **BONNET ASSEMBLY OPTIONS**

The M4A and M4T offer the option of metal or roddable soft seats.

All stem threads are rolled and lubricated to prevent galling and reduce operating torque. The stem seal is a patented PTFE packing gland which is adjustable in service. All bonnets are assembled with a bonnet locking pin to prevent accidental removal while in service and a protective dust cap is fitted to contain stem lubricant and prevent the influx of contaminants.

#### Soft-seated bonnet assemblies

The soft-seated bonnet assemblies have a one-piece rotating stem and plug. In addition to the adjustable PTFE packing gland, the bonnets are available with a FKM O-ring and PTFE back-up ring.

#### Metal-seated bonnet assemblies

The metal-seated bonnet assemblies have a rotating stem with free swivel ball-type seat for long service life. The specially hardened ball seat is ideal for both gas and liquid service.

# PRESSURE AND TEMPERATURE RATINGS

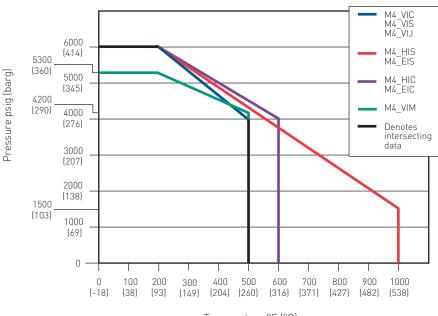
Metal seat		
Valve	Packing	Ratings <sup>[5]</sup>
CS <sup>[2]</sup>	PTFE	6000 psig at 200°F (414 barg at 93°C)
		4000 psig at 500°F (276 barg at 260°C)
CS <sup>[2]</sup>	GRAFOIL®	6000 psig at 200°F (414 barg at 93°C)
	Graphite	4000 psig at 600°F (276 barg at 316°C)
SS	PTFE	6000 psig at 200°F (414 barg at 93°C)
		4000 psig at 500°F (276 barg at 260°C)
SS	Graphite	6000 psig at 200°F (414 barg at 93°C)
	GRAFOIL®	1500 psig at 1000°F (103 barg at 538°C)
SG <sup>[3]</sup> or SG3 <sup>[4]</sup>	PTFE	6000 psig at 200°F (414 barg at 93°C)
		4000 psig at 500°F (276 barg at 260°C)
SG <sup>[3]</sup> or SG3 <sup>[4]</sup>	GRAFOIL®	6000 psig at 200°F (414 barg at 93°C)
		1500 psig at 1000°F (103 barg at 538°C)
Monel®	PTFE	5300 psig at 200°F (360 barg at 93°C)
		4200 psig at 500°F (290 barg at 260°C)
Hastelloy®	PTFE	6000 psig at 200°F (414 barg at 93°C)
		4000 psig at 500°F (276 barg at 260°C)
Hastelloy®	GRAFOIL®	6000 psig at 200°F (414 barg at 93°C)
		4200 psig at 800°F (290 barg at 426°C)

Soft seat		
Valve	Packing	Ratings
CS <sup>[2]</sup>	PTFE	6000 psig at 200°F (414 barg at 93°C)
SS	FKM O-ring with PTFE back up ring	
SG <sup>[3]</sup> or SG3 <sup>[4]</sup>	PTFE	6000 psig at 200°F (414 barg at 93°C)

## MINIMUM TEMPERATURE

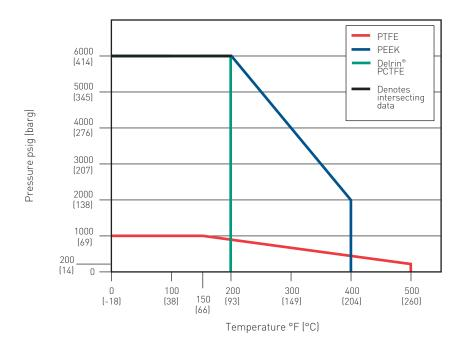
Carbon steel	-20°F (-29°C)
316 SS O-ring seal	-20°F (-29°C)
316 SS, Monel, Hastelloy	-70°F (-57°C)
PTFE packed	
316 SS, Hastelloy	-70°F (-57°C)
Grafoil packed	

#### PRESSURE VS. TEMPERATURE - METAL SEAT

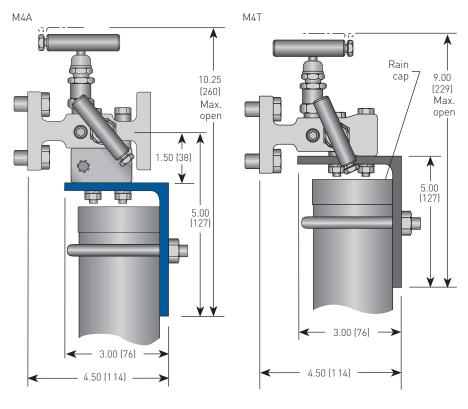


Temperature °F (°C)

#### PRESSURE VS. TEMPERATURE - SOFT SEAT



#### AGCO MOUNT WITH M4 MANIFOLD DIMENSIONS, INCHES [mm]



#### **FEATURES AND BENEFITS**

- Lowers maintenance costs by simply removing four transmitter bolts, disconnecting signal leads and performing needed transmitter maintenance.
- Reduces potential environmental contamination and the possibility of signal-line damage.
- Reduces pipestand corrosion by using the bracket overhang and plastic rain hat to cover the pipestand.
- Optional steam heat block permits tracing the manifold and transmitter from a common connection.
- Shipped ready for assembly and installation; includes optional heat block and purge ports (if specified).
- AGCO mount system is essentially free if you get credit from the transmitter company for the mounting bracket and futbol connectors.

#### AGCO MOUNT KITS

Manifold style	Material	Description
M4T <sup>[1]</sup>	CS <sup>[2]</sup>	a. Standard kit
		b. For bottom purge
		c. With steam block
M4T <sup>[1]</sup>	SS	a. Standard kit
		b. For bottom purge
		c. With steam block
M4A <sup>[1]</sup> (hard seat)	CS <sup>[2]</sup>	a. Standard kit
		b. With SS bolting
		c. With steam block
		d. With steam block and SS bolting
M4A <sup>[1]</sup> (hard seat)	SS	a. Standard kit
M4A <sup>[1]</sup> (soft seat)	CS <sup>[2]</sup>	a. Standard kit
		b. With steam block

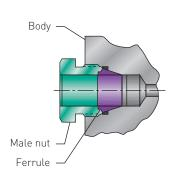
#### NOTES

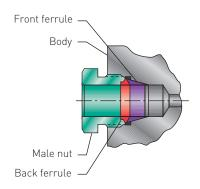
- 1. Vertical 2-way brackets are available.
- 2. Zinc chromate plated.

#### **M4T OPTION**

#### SINGLE FERRULE 'BOWING' DESIGN

#### DUAL FERRULE 'INTERLOCKING' DESIGN





#### AGCO-Tube:

Integral tube fitting design

- Proven design performance.
- No tube twist on makeup.
- Low torque in assembly.
- Male nut
- Silver plated to prevent galling.
- Threads are rolled for additional strength.
- Gives superior tubing support for vibration resistance.
- Bubble-tight seal on make and remakes.
- Fitting will hold to the burst of the tubing.
- Makeup is industry standard 11/4 turns from finger tight.
- Remake is ½ turn from finger tight which brings you back to original position, then snug slightly to respring the ferrule(s) into a sealing position.

#### M4A AND M4T OPTION

Bonnet lock (BL) (patented)

- Anderson Greenwood's Bonnet Lock prevents accidental loosening of the bonnet-to-body seal.
- A high-strength, short bonnet pin aligns a hex collar over the bonnet. A standard panel nut [GRAFOIL® packed] then locks the collar against the valve.
- Tests indicate the minimum torque required to break the collar loose is greater than the torque required to twist off handle.
- Available on GRAFOIL® packed bonnets.

Note 1: Standard on power plant manifolds.



GRAFOIL® PACKED BONNET LOCK[1]

# SELECTION GUIDE - SOFT SEAT

Exam	ple:			M4T	٧	D	S	- 4	- SG
Valve	type								
M4A	3-Valve manifold, flange x flange								
M4T	3-Valve manifold, FNPT x flange								
Bonn	et packing								
٧	PTFE	R	O-ring (FKM)						
Seat									
D	Delrin <sup>®</sup>	K	PCTFE						
E	PEEK	٧	PTFE						
Body	material								
С	CS <sup>[3]</sup> , A576-10L18	W	SS, A479-316L - maximum pressure 5000 psig (345 barg)						
S	SS, A479-316	J	Hastelloy <sup>®</sup>						
Proc	ess connections (M4T only)								
4	½-inch FNPT								
AT <sup>[2]</sup>	Integral single ferrule tube fittings	ATD	<sup>[2]</sup> Integral dual ferrule tube fittings						
	- 4AT ½-inch, 316 SS		- 4ATD 1/2-inch, 316 SS						
Optio									
-AM	3 · · · · · · · · · · · · · · · · · · ·								
-BL	Bonnet lock device GRAFOIL® only								
-BP	Accessory bracket - mount purge meters with -AM								
-CL0	Cleaned for chlorine service								
-HD	Hydrostatic testing (100 percent) (MSS SP-61)								
-MS	Monel® stem (standard on Monel and SG valves)								
-0C0	, , , , , , , , , , , , , , , , , , , ,	00510	(66.40.01.11.)						
-R3V -SB	Add for use with Rosemount® model Steam block (CS)	. 30510	(SS 18-8 bolts)						
		ım nro	ssure rating (500 psi (210 barg)						
-SSB	SS flange bolt (grade 18-8) - maximum pressure rating 4500 psi (310 barg)								
-SSC	316 SS flange bolt (B8M Class 2) - will provide full pressure rating								
-SG	,	316 flange bolt (B8M) - maximum pressure rating 4500 psi (310 barg)							
-30	(not available for 0-ring packed valve	(Sour Gas) meets the requirements of NACE MR0175/ISO 15156 (for Chloride conditions ≤ 50 mg/l [ppm]) and NACE MR0103 (SS valves only) (not available for 0-ring packed valves)							
-SG	'		CE MR0175/ISO 15156 (for Chloride conditions > 50 mg/l [ppr	n])					
-TB	Test ports - bottom of manifold (1/4-in	nch FN	PT) (option not available for M4A with -AM)						

#### NOTES

- $1. \hspace{0.2in} \hbox{ If SS flange bolts are requested, manifold ratings are downrated.} \\$
- 2. Integral tube fitting design, refer to page 7.
- 3. CS parts are zinc chromate plated to prevent corrosion.

#### **SELECTION GUIDE - METAL SEAT** м4Т Example: - 4 - SG Valve type ${f M4A}$ 3-Valve manifold, flange x flange M4T 3-Valve manifold, FNPT x flange **Bonnet packing** PTFE н Grafoil® Ε Low emissions graphite Integral (body material) **Body material** CS[3], A576-10L18 С SS, A479-316 S M Monel® 400 (M4A and M4T only) Hastelloy® **W** SS, A479-316L - maximum pressure 5000 psig (345 barg) Process connections (M4T only) 1/2-inch FNPT AT[2] Integral single ferrule tube fittings - 4AT 1/2-inch, 316 SS ATD[2] Integral dual ferrule tube fittings - 4ATD 1/2-inch, 316 SS **Options** AGCO Mount kit for 2-inch pipe stand mounting of manifold (see table p 6) -AM Bonnet lock device (GRAFOIL® only) -BL -BP Accessory bracket - mount purge meters with -AM -CL00 Cleaned for chlorine service -HD Hydrostatic testing (100 percent) (MSS SP-61) -LP Street elbows and top purge ports Monel® stem (standard on Monel® and SG valves) **-0C00** Cleaned for oxygen service -PB Bottom purge ports (1/4-inch FNPT) (metal seat only) (option not available with -SB) -PT Top purge ports (1/4-inch FNPT) (metal seat only) (if elbows are required, specify -LP, not -PT) -R3V Add for use with Rosemount® model 3051C (SS 18-8 bolts) Steam block (CS) -SB -SSA<sup>[1]</sup> SS flange bolt (grade 18-8) - maximum pressure rating 4500 psi (310 barg) -SSB<sup>[1]</sup> 316 SS flange bolt (B8M Class 2) - will provide full pressure rating -SSC<sup>[1]</sup> 316 flange bolt (B8M) - maximum pressure rating 4500 psi (310 barg) (Sour Gas) meets the requirements of NACE MR0175/ISO 15156 (for Chloride conditions < 50 mg/l [ppm]) and NACE MR0103 (SS valves only) -SG (not available for O-ring packed valves) -SG 3 (Sour Gas) meets the requirements of NACE MR0175/ISO 15156 (for Chloride conditions > 50 mg/l [ppm]) -TB Test ports - bottom of manifold (1/4-inch FNPT) (option not available for M4A with -AM) -TR68 Add for use with Rosemount® models 1151DP 6, 7, 8 and 1151HP 6, 7, 8 and any DP transmitter with bolt spacing between 2.125-inch (54 mm) and 2.281-inch

#### NOTES

- 1. If SS flange bolts are requested, manifold ratings are downrated.
- 2. Integral tube fitting design, refer to page 7.

(58 mm) (metal seat only)

3. CS parts are zinc chromate plated to prevent corrosion.

#### SELECTION GUIDE - POWER INDUSTRY APPLICATIONS[2]

Example:	M4THP	S	- 4	-XP	- SSB
Valve type					
M4AHP 3-Valve manifold, flange x flange					
M4THP 3-Valve manifold, FNPT x flange					
Body material					
<b>S</b> SS, A479-316					
Connections (process x instrument x vent) [M4T only] <sup>[5]</sup>					
4 1/2-inch FNPT x flange x 1/4-inch FNPT					
<b>4AT</b> ½-inch AGCO tube x flange x ¼-inch FNPT					
4B ½-inch pipe S.W. xflange x ¼-inch FNPT					
4TB 1/2-inch tube S.W. x flange x 1/4-inch FNPT					
Options					
-AM AGCO Mount kits (CS) (for pipestand mounting of manifold, see table page 6)					
-SSB 316 SS flange bolt (B8M Class 2) - will provide full pressure rating					

#### NOTES

- 1. Integral tube fitting design, refer to page 7.
- 2. All manifolds come standard with GRAFOIL® packing, integral seats, bonnet locks, and are subjected to hydrostatic testing.
- 3. Manifold ratings:

316 SS 6000 psig at 100°F

(414 barg at 38°C)

3030 psig at 1000°F

(209 barg at 538°C)

- 4. Test bottom ports standard (TB ports).
- 5. M4A connections are flange x flange x  $\frac{1}{4}$  -inch FNPT.
- 6. To ASME B31.1 or B31.3, meets MSS SP-105.
- 7. Delrin® is a registered trademark of E.I. du Pont de Nemours and Company.
- 8. Grafoil® is a registered trademark of GrafTech International.
- 9. Hastelloy® is a registered trademark of Haynes International, Inc.
- 10. Elgiloy® is a registered trademark of Elgiloy Specialty Metals.
- 11. Monel® is a registered trademark of the Special Metals Corporation.

